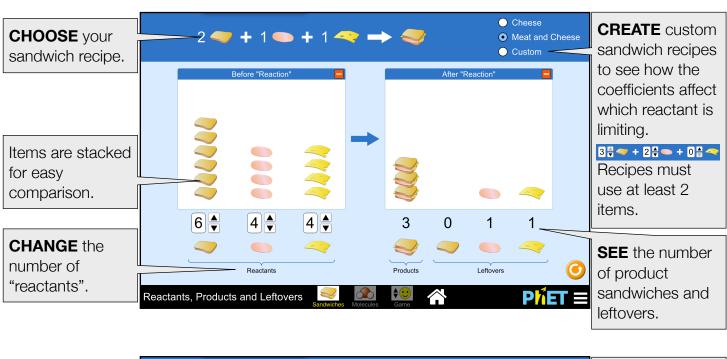
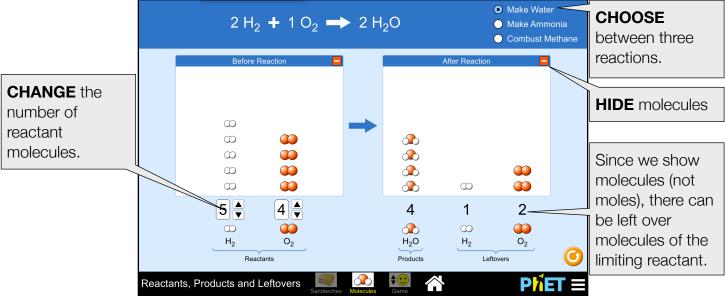


# Reactants, Products and Leftovers

## **Sandwiches and Molecules Screens**

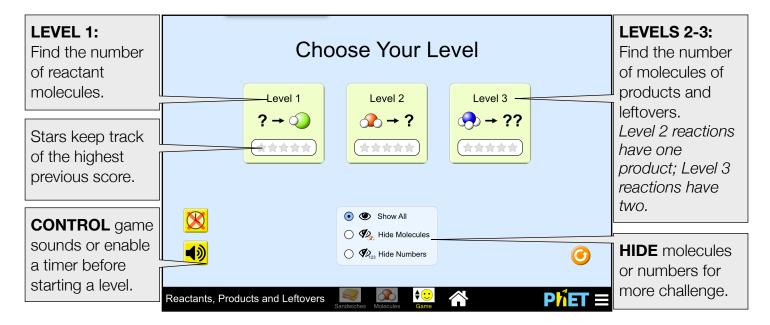
The simulation is designed to give students a conceptual understanding of limiting reactants, rather than practice at solving algorithmic problems that require mass/mole conversions.





### **Game Screen**

Students are challenged to figure out the missing number of molecules in 5 random questions per level. Each level has one question where the proportions of reactants will not make any products. Students have 2 attempts per question; after 2 incorrect attempts, the sim shows the correct answer.



## **Model Simplifications**

- In order to represent all particles as space-filling models, we did not include ionic compounds in the sim.
- On the sandwiches screen, students can investigate "reactions" that have 3 ingredients as an extension, but none of the chemical reactions in this sim have more than 2 reactants.

# **Insights into Student Use**

Sandwiches and Molecules Screens

During many students' initial exploration of these screens, they followed the chemical equation like a
recipe, only entering the exact number of reactants that resulted in zero leftovers. Students tended to
explore more diverse scenarios in these screens only after starting to play the Game, or after being
given one or two challenging cases to compare.

### Game Screen

- Many of the questions in Level 1 (Finding the number of reactant molecules) can be solved by students
  counting up the total atoms of each element after the reaction and using only these totals to figure out
  the number of reactant molecules without ever making reference to the chemical equation. Level 2
  and 3 (Finding the number of products and leftovers) cannot be solved this way, and require students
  to leverage the chemical equation.
- Students may need prompting that they can (and should) return to earlier screens to help them figure
  out a strategies as they tackle challenging Game questions. Students in interviews who did return to
  and make use of earlier screens during the Game made quicker conceptual progress and were more
  positive about their experience in the Game.

## **Suggestions for Use**

- Compare coefficients: Ask students to pick a number of sandwich ingredients to start.
  - **Challenge prompt:**
  - "Using only these ingredients, can you them to find a Custom sandwich recipe that makes the bread run out first? What about the cheese, or the meat? How are these recipes different?"
- Compare molecules and moles: Choose any example that results in leftover molecules of both reactants. Ask students to discuss what result they might expect if the numbers they were given were moles instead of molecules.
- **Compare strategies:** Ask student groups to compare <u>how</u> they figured out the number of leftovers in Level 2 or 3 of the Game. What information did they need?

See all published activities for Reactants, Products and Leftovers here. For more tips on using PhET sims with your students, see Tips for Using PhET.